



TECHNICAL DATA SHEET - TBQI350X & TBSI580

GENERAL SPECIFICATIONS:

CABINET and WATER RESERVOIR

The cabinet and water reservoir components are injection moulded structural foam polypropylene (Permatuf®). The cabinet and reservoir are UV stabilised and corrosion free. The major components clip together without additional fasteners.

FAN

The SuperStealth fan is a multi blade assembly made from injected moulded glass reinforced polypropylene. The blades are aerofoil shaped. The fan is mounted directly to the motor shaft by means of a set screw.

FAN MOTOR

The fan motor is a single phase inverter motor, with die-cast fully enclosed aluminium frame. The motor and fan assembly are supported on an injection moulded glass reinforced ABS venturi ring via a glass reinforced polypropylene motor mount. The fan motor is fitted with a polarised plug for quick removal and replacement.

ELECTRICAL CONTROL

The electrical control box is pre-wired within the cooler. 3 metre long power supply cord is supplied as standard. Provision is included for optional plugin connection of drain valve and solenoid kits. A 10 amp anti-surge fuse is fitted to the underside of the enclosure.

THERMOSTAT CONTROL

Both coolers feature the MaglQcool® controller, for full automatic control. The MaglQtouch® controller is available as an alternative option. Connection of either controller to the control box is via the 20 metre low voltage cable supplied.

WATER CONNECTION

Water supply connection is terminated with a 1/2" BSP compression nipple. An isolating valve must be fitted adjacent to the cooler for service. A drain-down facility is required in areas subject to freezing.

The patented water distribution system is an integral part of the lid, and can be readily viewed from the top by removing the pad frame assembly.

COOLING PADS

Cooling filter pads are Black Opal[™] Mini-Cell[^] Chillcel[®] fabricated, honeycomb, high efficiency type.

COLOUR

Both coolers are available in "Beige".

^patent pending

AIR FLOW PERFORMANCE SUMMARY

Model	Airflow @	Motor W	Air Flow - L/s (cfm) versus Static Pressure (Pa)								
	80Pa L/s (cfm)		0	40	80	120	160	200	240	280	
TBQI350X	1990 (4220)	430	2450 (5190)	2250 (4770)	1990 (4220)	1680 (3560)					
TBSI580	3030 (6420)	950	3400 (7200)	3240 (6870)	3030 (6420)	2740 (5810)	2450 (5190)	2140 (4530)	1710 (3620)	1000 (2120)	

It is a policy of Seeley International to introduce continual product improvement. Accordingly specifications are subject to change without notice.

1 of 3 ES E186-B ME 2111





TECHNICAL DATA SHEET - TBQ1350X & TBS1580

Specification		TBQI350X	TBSI580		
Airflow	L/s @ 80Pa	1990	3030		
Airiow	CFM @ 80Pa	4300	6420		
Cooling Capacity*	kW	9.9	18.4		
Evaporative Efficiency	Percentage (%)	86.3	91.5		
	Power - Max (W)	805	1500		
Power	Power Min (W) (vent only)	70	70		
Consumption (total)	Current - Rated (A)	3.5	7		
	Energy Efficiency Ratio (EER)	12.4	12.3		
Power Supply	Voltage / Phases / Hz	220 / 1 / 60	220 / 1 / 60		
Controller	Туре	Digital	Digital		
Fa	Туре	Axial	Axial		
Fan	Diameter - External (mm)	534	534		
	Туре	Inverter	Inverter		
	Speed - Max (rpm)	1330 VAR	1700 VAR		
Motor	Output Max (W)	430	950		
	Overload	One Shot Fuse	One Shot Fuse		
	Enclosure Rating	IP24	IP24		
	Туре	Centrifugal	Centrifugal		
	Motor	Synchronous	Synchronous		
	Current - Rated (A)	0.5	0.5		
Pump 60Hz	Flow Rate (L/min)	21	21		
	Voltage / Phases / Hz	200-240 / 1 / 60	200-240 / 1 / 60		
	Overload	Thermal One Shot Fuse	Thermal One Shot Fuse		
	Enclosure Rating	IPX4	IPX4		
Cooling Pad	Size (mm)	850 x 526H x 90 (4 pads)	850 x 526H x 120 (4 pads)		
Chillcel	Pad Area (m²)	1.79	1.79		
	Tank Capacity (L)	23	23		
Water	Inlet (mm / inch)	12.7mm / ½" male BSP	12.7mm / ½" male BSP		
	Drain (mm / inch) Configurable to local requirements	40mm / 1½" male BSP	40mm / 1½" male BSP		
	Dimensions (mm) including pallet	1150 x 1150 x 902H	1150 x 1150 x 902H		
Shipping	Volume (m³)	1.20	1.20		
	Mass - Shipping (kg)	71	71		
	Operating (kg)	91	94		
Connecting Duct	Length & Width (mm)	550 x 550	550 x 550		

^{*} Cooling capacity measured to Australian Standard AS2913-2000, ambient of 38°C dry bulb & 21°C wet bulb, with room exit temperature of 27.4°C.

Model	Speed	Radiated	Total Sound Power						
		125Hz	250Hz	500Hz	1kHz	2kHz	4kHz	8kHz	dB(A) re 1pW
TBQI350X	10	57	56	62	66	64	56	46	70
TBSI580	10	62	62	70	72	70	62	53	76



Air flow performance has been measured in accordance with Australian Standard AS2913:2000 "Evaporative Air Conditioning Equipment" by Meridian Laboratories Pty Ltd

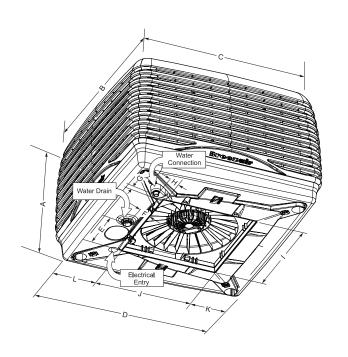
*Meridian Laboratories is registered by the National Association of Testing Authorities, Australia. The tests reported herein have been performed in accordance with its terms of registration. Registration No.: 3697

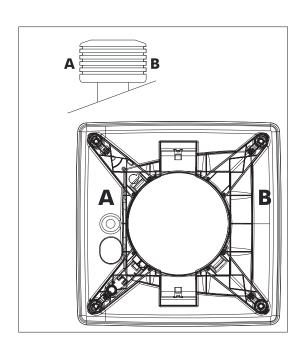
2 of 3 ES E186-B ME 2111





TECHNICAL DATA SHEET - TBQI350X & TBSI580

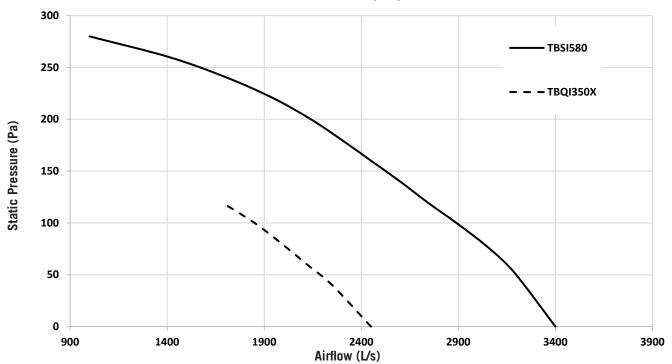




Model	Α	В	С	D	E	F	G	Н	I	J	K	L
TBQI350X TBSI580	835	1150	1150	1080	275	95	82	82	555	555	249	279

Dimensions are in mm.

FAN CURVE (L/S)



3 of 3 ES E186-B ME 2111