



TECHNICAL SPECIFICATIONS - CPQ700, CPQ1100 & CPQ1100X

GENERAL SPECIFICATIONS:

CABINET and WATER RESERVOIR

The cabinet and water reservoir components are injection moulded structural foam polypropylene (Permatuf®). The cabinet and reservoir are UV stabilised and corrosion free. The major components clip together without additional fasteners.

FAN

The fan is a multi blade assembly constructed of glass reinforced polypropylene. The blades are aerofoil shaped. The fan is mounted to the motor shaft by means of a screw-on collet.

FAN MOTORS

Single phase, permanent split capacitor (P.S.C.) motors, with die-cast fully enclosed aluminium frame. IP54 (CPQ700, CPQ1100) and IP24 (CPQ1100X) rated enclosures, designed to IEC60034. The motor and fan assembly are supported on an injection moulded glass reinforced polypropylene venturi ring by the stator blades. The fan motor is fitted with a polarised plug for quick removal and replacement.

WEATHERSEAL

The weatherseal consists of two semi-circular, polypropylene blades, hinged and counterbalanced, to open automatically when the fan is activated, and to close when the fan is switched off. Latching is by magnets to steel striker plates.

MAIN CONNECTION DUCT

The main connection duct must incorporate a raw edge or safe edge to avoid fouling of the weatherseal.

ELECTRICAL CONTROL

The electrical control box is pre-wired within the cooler and incorporates an isolating switch.

A 2 metre long power supply cord is supplied as standard on all models. Provision is included for plug-in connection of drain valve and solenoid kits. A 12 amp circuit breaker is fitted to the underside of the enclosure.

THERMOSTAT CONTROL

All CPQ model coolers are supplied with a MaglQcool® controller, for full automatic control. Connection of the controller to control box is via the 20 metre low voltage cable supplied.

WATER CONNECTION

Water supply connection is via a flexible connector which is terminated with a 1/2" BSP compression nipple. An isolating valve must be fitted adjacent to the cooler for service. A drain-down facility is required in areas subject to freezing.

The patented water distribution system is an integral part of the lid, and can be readily viewed from the top by removing the pad frame assembly.

COOLING PADS

Cooling filter pads are black Mini-Cell[^] Chillcel[®] fabricated, honeycomb, high efficiency type.

SPECIAL FEATURES

CPQ Coolers are available in "Slate Grey" colour.

AIR FLOW PERFORMANCE SUMMARY

Model	Airflow L/s (m³/h) @ 80Pa	Motor (W)	Air Flow - L/s (m³/h) versus Static Pressure (Pa)						
			0	40	80	120	160		
CPQ700	2000 (7200)	430	2560 (9220)	2300 (8280)	2000 (7200)				
CPQ1100	2710 (9760)	750	3100 (11160)	2930 (10550)	2710 (9760)	2410 (8680)	2060 (7420)		
CPQ1100X	2810 (10120)	950	3200 (11520)	3010 (10840)	2810 (10120)	2520 (9070)	2200 (7920)		

It is a policy of Seeley International to introduce continual product improvement. Accordingly specifications are subject to change without notice.

1 of 3 ES E131-C EU 2010





TECHNICAL SPECIFICATIONS - CPQ700, CPQ1100 & CPQ1100X

Specification		CPQ700	CPQ1100	CPQ1100X		
Airflow	Actual @ 80Pa (L/s)	2000	2710	2810		
AIMIOW	Actual @ 80Pa (m³h)	7200	9760	10120		
Cooling Capacity*	kW	9.5	13.3	14.1		
Evaporative Efficiency Percentage (%)		85.1	85.8	86.3		
	Power Max (W)	870	1260	1220		
Power	Current - Rated (A)	4.0	5.7	6.0		
Consumption (total)	Energy Efficiency Ratio (EER)	10.9	10.5	11.6		
Power Supply	Voltage / Phases / Hz	220-240/1/50	220-240/1/50	220-240/1/50		
Controller	Туре	Digital	Digital	Digital		
	Туре	Axial	Axial	Axial		
Fan	Diameter - External (mm)	541	541	541		
	Capacity	High	High	High		
	Туре	PSC	PSC	PSC		
	Speed Max (rpm)	1260 VAR	1350 VAR	1350 VAR		
	Output Max (W)	430	750	950		
Motor	Current Rated (A)	3.9	4.9	5.5		
INIOTOI	Capacitor (uF/V)	25/440	25/440	30/440		
	Overload	Auto Reset &	Auto Reset &	Auto Reset &		
	Overload	One Shot Fuse	One Shot Fuse	One Shot Fuse		
	Enclosure Rating	IP54	IP54	IP24		
	Туре	Centrifugal	Centrifugal	Centrifugal		
	Motor	Synchronous	Synchronous	Synchronous		
	Power - Rated (A)	0.25	0.25	0.25		
Pump	Flow Rate (L/min)	21	21	21		
	Voltage / Phases / Hz	230 / 1 / 50	230 / 1 / 50	230 / 1 / 50		
	Overload	Thermal One Shot Fuse	Thermal One Shot Fuse	Thermal One Shot Fuse		
	Enclosure Rating	IPX4	IPX4	IPX4		
Cooling Pad	Size (mm)	850 x 376H x 75	850 x 526H x 90	850 x 526H x 90		
Chillcel	D 14 (2)	(4 pads)	(4 pads)	(4 pads) 1.79		
	Pad Area (m²)	1.28 23	1.79 23	23		
	Tank Capacity (L)	12.7mm /	12.7mm /	12.7mm /		
Water	Inlet (mm/inches)	1/2" male BSP	1/2" male BSP	1/2" male BSP		
Water	Drain (mm/inches)	40mm /	40mm /	40mm /		
	Configurable to local requirements	1½" male BSP	1½" male BSP	1½" male BSP		
	Dimensions (mm)	1150 x 1150 x 752H	1150 x 1150 x 902H	1150 x 1150 x 902H		
Shipping	Volume (m³)	0.99	1.20	1.20		
pp5	Mass - Shipping (kg)	56	66	68		
	Operating (kg)	79	89	91		
Connecting Duct (raw edged)	Length & Width (mm)	550 x 550	550 x 550	550 x 550		

 $^{^*}$ Cooling capacity measured to Australian Standard AS2913-2000, ambient of 38°C dry bulb & 21°C wet bulb, with room exit temperature of 27.4°C.



Air flow performance has been measured in accordance with Australian Standard AS2913:2000 "Evaporative Air Conditioning Equipment" by Meridian Laboratories Pty Ltd

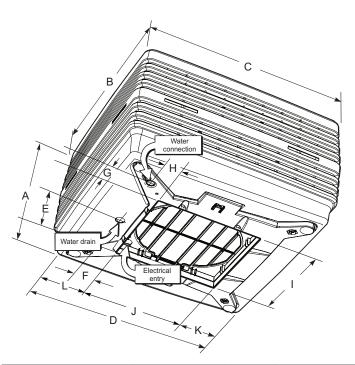
*Meridian Laboratories is registered by the National Association of Testing Authorities, Australia. The tests reported herein have been performed in accordance with its terms of registration. Registration No.: 3697

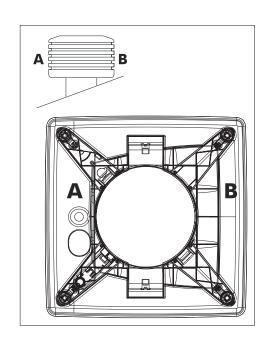
2 of 3 ES E131-C EU 2010





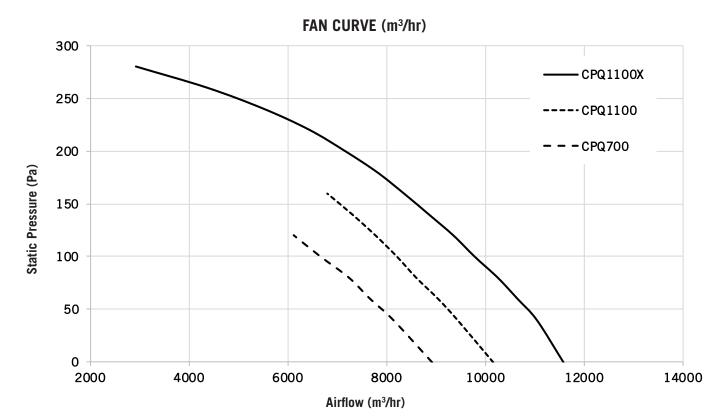
TECHNICAL SPECIFICATIONS - CPQ700, CPQ1100 & CPQ1100X





Model	Α	В	C	D	E	F	G	Н	I	J	K	L
CPQ700	685	1150	1150	1080	275	95	82	82	555	555	249	279
CPQ1100 CPQ1100X	835	1150	1150	1080	275	95	82	82	555	555	249	279

Dimensions are in mm



3 of 3 ES E131-C EU 2010