



HIGH PERFORMING RESIDENTIAL



# **WORLD-LEADING NATURAL COOLING TECHNOLOGY**



Introducing the advanced

MAGI@TOUCH®

Next generation smart controller

# THE BREEZAIR ICON® EXQ SERIES: VARIABLE SPEED

# WORLD-LEADING NATURAL COOLING TECHNOLOGY

The Breezair ICON® EXQ Series features the most efficient and quietest evaporative air conditioners available. The ICON® EXQ offers all of benefits exclusive to Seeley International – while delivering 100% fresh, cool, outside air at much lower costs than refrigerated cooling methods.

# DIGITAL SMARTBOX™ / CONTROL POWER MODULE

A state-of-the-art digital electronic control means optimum performance.

The Smartbox digital control module monitors and controls all of the cooler's features to provide ultimate comfort conditions, temperature sensing and water quality supervision – safely and reliably.

#### ULTRA-QUIET CENTRIFUGAL FAN .....

The Breezair forward curved, centrifugal fans are made from injection-molded polypropylene.

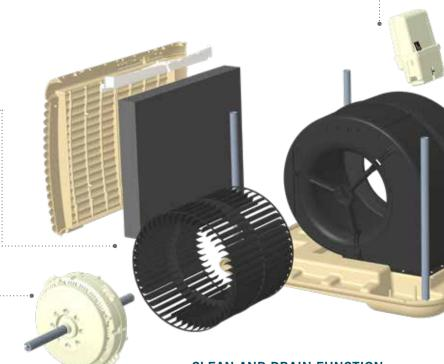
The Breezair centrifugal fans are double-width, statically and dynamically balanced with aerofoil blades providing high pressure and low noise levels.

#### **HUSHPOWER® DIRECT DRIVE INVERTACOOL MOTOR**

This variable-speed motor is quiet and efficient, uses less energy and is corrosion resistant.

#### **TORNADO® WATER PUMP**

The Tornado pump is built to last and features an encapsulated motor with thermal overload protectors preventing water from getting in. Plus, it has impact-start feature that will overcome any tendency for the pump to become locked up with residue during prolonged off periods. The strong synchronous motor has constant speed, independent of voltage fluctuations.



## **CLEAN AND DRAIN FUNCTION**

The cooler drains automatically when it's not in use, preventing algae growth and maintaining a clean cooler.

#### **WATERMANAGER® SAVES WATER**

Uses minimum amount of water to achieve high efficiency cooling, while monitoring water quality to maximize water savings.

# MAG QTOUCH (Additional Cost) TOUCH SCREEN TECHNOLOGY

Smart with sophisticated and incredibly intuitive, your MaglQtouch® controller makes operating your Breezair, a breeze. Control the temperature, fan speed and many more features on a user friendly touch screen. Discreet and modern design will blend seamlessly into the décor of your home.



Touch screen, wall mounted controller wired to your home



MAGIQTOUCH®
wireless controller
(Radio Frequency)

Use the latest in Radio Frequency (RF) channel hopping technology with no need for wiring



# THE INTELLIGENT CHOICE FOR YOUR HOME, THE ENVIRONMENT AND YOUR BUDGET

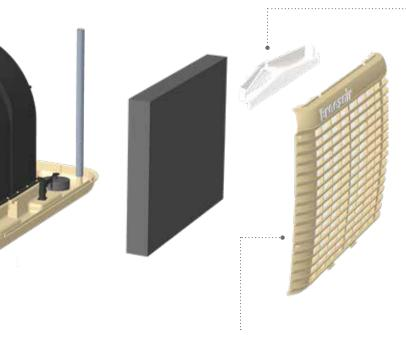
Unlike air-conditioning that requires harsh, earth-unfriendly chemicals to cool the air, Breezair uses only water. That makes the Breezair cooling system the green alternative – and the environmentally conscious choice.

When cooling your home with ICON® EXQ evaporative cooling, it's the smartest move you can make.

#### THE BREEZAIR COOLING SYSTEM:

- Is more energy-efficient and cheaper to run when compared to a standard efficiency ducted refrigerated system!
- Is healthier for the environment drastically reduced power use, no harmful emissions and no synthetic refrigerants
- Is easier to install and easier to maintain
- Delivers 100% fresh air

The advantages for your budget and for the environment are obvious with this green, environmentally conscious cooling system.



#### PERMATUF™ CORROSION-PROOF CABINET

The Breezair cabinet is made of UV stabilized structural polymer material and will not corrode or rust.

#### NON-CLOGGING WATER DISTRIBUTION SYSTEM

Breezair's patented non-clogging water distribution system maximizes cooling efficiency by supplying continuous water flow across the cooling pads. It maintains perfect pad saturation providing the highest evaporation efficiency and superior cooling.

# BREAKTHROUGH BLACK OPAL™ MINI-CELL CHILLCEL® PAD TECHNOLOGY

- The only evaporative cooling medium of its kind. Fully manufactured in Australia. It's an absolute out-performer!
- Exclusive small cell design provides cutting-edge cooling capacity.
- Maintains our global leading Mini-Cell Chillcel® pad technology, which increases surface area of the pads by 25%, dramatically multiplying cooling capacity and efficiency - BEYOND BELIEF!
- BLACK OPAL<sup>™</sup> MINI-CELL CHILLCEL<sup>®</sup> pads deliver transformational aesthetics to your home enabling the unit to blend seamlessly into its surroundings.

# OPTIONAL EXTRAS MAGIQTOUCH® AIR SENSORS



## Internal Air Sensor

A remote temperature and humidity sensing module.

Enables the MaglQtouch® Controller to be mounted in a convenient location (e.g. living area), while still sensing air from the conditioned space.

#### External Air Sensor

Intuitively optimizes water and energy usage based on outside ambient conditions and displays current outside temperature.

Sensing module automatically drains the water tank when temperature nears freezing.

#### COOLER CONNECTIVITY

# ICON® EXQ Technical Information

# **ICON® EXQ SERIES**

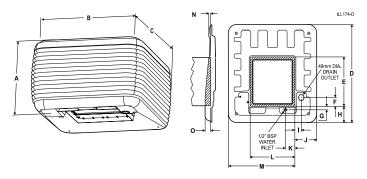
Specification		EXQ 170	EXQ 210			
Airflow	Industry standard (CFM)	7,500	9,500			
Cooling Capacity*	BTU	39,580	49,475			
Power Consumption	Power Max (W)	1,220	1,870			
(total)	Current - Rated (A)	6.0	10.0			
Power Supply	Voltage / Phases / Hz	220-240 / 1 / 60	220-240 / 1 / 60			
Controller	Туре	Digital	Digital			
Fan	Туре	Centrifugal	Centrifugal			
	Diameter (inches)	18¹/8 x 15	18¹/8 x 15			
Motor	Туре	Direct Drive	Direct Drive			
	Speed Max (RPM)	510 VAR	680 VAR			
	Output Max (W)	750 @ 200-264V	1,500 @ 200-264V			
	Overload	Auto reset	Auto reset			
	Enclosure Rating	IP2X	IP2X			
Pump	Туре	Centrifugal	Centrifugal			
	Motor	Synchronous	Synchronous			
	Current - Rated (A)	0.5	0.5			
	Flow rate (gal / min)	5.5	5.5 200-240 / 1 / 60 Thermal One Shot			
	Voltage / Phases / Hz	200-240 / 1 / 60				
	Overload	Thermal One Shot				
	Enclosure Rating	IPX4	IPX4			
Cooling pad Chillcel™	Size (inches)	31½ x 25 (H) x 3½ (4 pads)	31½ x 25 (H) x 3½ (2pads) 31½ x 25 (H) x 4 (2pads)			
	Pad area (feet²)	22	22			
Water	Tank capacity (gal)	2.9	2.9			
	Inlet (inches)	½" male BSP	½" male BSP			
Shipping	Dimensions (inches) including pallet	45¾ x 45¾ x 37½ (H)	45 <sup>2</sup> / <sub>3</sub> x 45 <sup>2</sup> / <sub>3</sub> x 37 <sup>1</sup> / <sub>2</sub> (H)			
	Volume (feet³)	45.6	45.6			
	Mass - Shipping (lbs)	183	185			
	Mass - Operating (lbs)	199	201			
Connecting Duct Length x Width (inches)		21 <sup>5</sup> / <sub>8</sub> x 21 <sup>5</sup> / <sub>8</sub> (19¾ sq roof jack adapter included)	21 <sup>5</sup> / <sub>8</sub> x 21 <sup>5</sup> / <sub>8</sub> (19% sq roof jack adapter included)			

Cooling capacity measured to Australian Standard AS2913-2000, ambient of 100.4°F dry bulb and 69.8°F wet bulb, with room exit temperature of 81.3°F.

## **Cooler Discharge Air Temperature Chart**

		Ambient Relative Humidity %										
		10	20	30	40	50	60	70	80	90		
Ļ.	50	36	38	40	41	43	44	46	47	49		
ane	60	43	45	47	49	51	53	55	57	58		
erat	70	50	53	55	57	60	62	64	66	68		
emp	80	56	59	62	65	68	71	73	76	78		
Bulb Temperature	90	62	66	70	73	77	80	83	85	88		
,y Bu	100	68	73	77	82	85	89	92	95	N/A		
Ambient Dry	110	74	80	85	90	94	N/A	N/A	N/A	N/A		
nbie	120	79	87	93	98	102	N/A	N/A	N/A	N/A		
Ā	130	85	94	100	106	N/A	N/A	N/A	N/A	N/A		

This chart represents approximate air temperatures based on 89% saturation efficiency at sea level. From tests carried out to Australian Standard 2913.

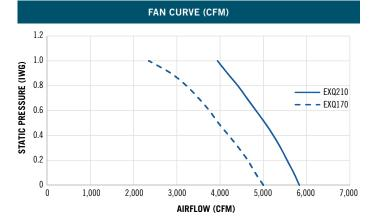


CABINET DETAILS															
Model#	А	В	C	D	Е	F	G	Н	1	J	K	L	M	N	0
EXQ 170	34	45 <sup>3</sup> / <sub>4</sub>	45 <sup>3</sup> / <sub>4</sub>	43 3/4	21 7/8	4 1/4	1 1/2	7 1/4	3 1/4	10 <sup>3</sup> / <sub>4</sub>	4 3/4	21 7/8	32 <sup>3</sup> / <sub>4</sub>	1 1/2	3 1/4
EXQ 210	34	45 <sup>3</sup> / <sub>4</sub>	45 <sup>3</sup> / <sub>4</sub>	43 3/4	21 7/8	4 1/4	1 1/2	7 1/4	3 1/4	10 3/4	4 3/4	21 7/8	32 <sup>3</sup> / <sub>4</sub>	1 1/2	3 1/4

Note: All dimensions are in inches.

## Typical installation

Drain outlet	1 ½" BSP to ¾" OD Reducer piece designed for push-on use with a flexible hose (3/4" ID) or solid PVC pipe (3/4" ID)
Water inlet	½" BSP to 3/8" Nom or ½" BSP to ¼" compression adapter pieces
Electrical	½" Flexible conduit
Control kit (required)	Option 1: MaglQtouch® WIRED Wall Control KIT Part #094298 Option 2: MaglQtouch® WIRELESS Wall Control KIT Part #118574



	Model	Industry Standard CFM	Motor	Air I	low - Cub	. Inch wat	ter gauge (IWG			
		Stallual u GFM	(W)	0.0	0.1	0.2	0.3	0.4	0.5	0.6
	EXQ170	7,500	750	5,000	4,810	4,640	4,430	4,200	3,960	3,750
	EXQ210	9,500	1,500	5,830	5,700	5,550	5,400	5,230	5,040	4,830









# BREEZAIR GUARANTEE

For complete peace of mind, Breezair backs every one of its air conditioning systems with an industry leading comprehensive guarantee program. Refer to your owner's manual for all service and guarantee terms and conditions.

#### www.seeleyinternational.com

